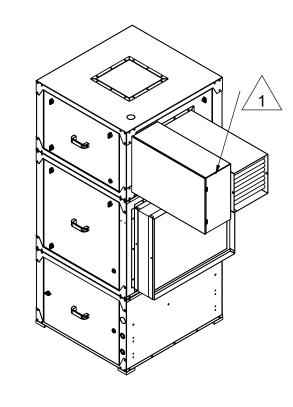
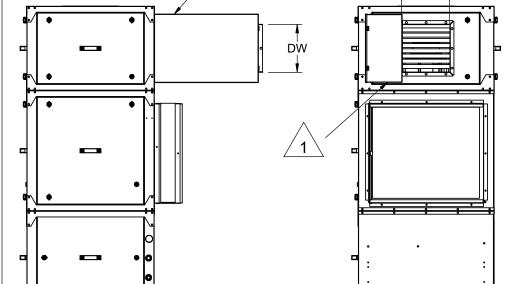


DUCT HEATER OPTION VIEW (HORIZONTAL SHOWN)





LEFT SIDE

(SERVICE ACCESS) VIEW

NOTES:

- DUCT HEATER MUST BE INSTALLED IN AIRFLOW ORIENTATION ORDERED
- CONTACT FACTORY FOR NEW HEATER IF CHANGE TO SUPPLY ORIENTATION IS DESIRED

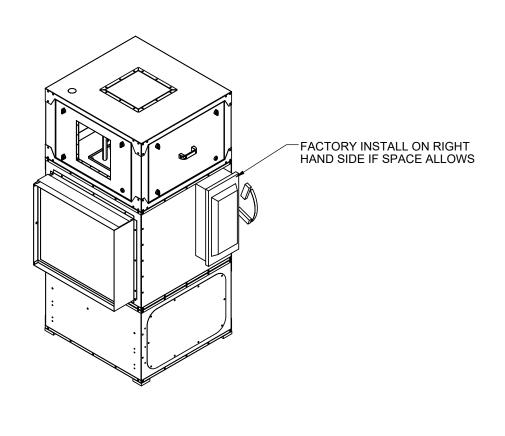


FRONT SIDE

(O/A INTAKE) VIEW

HEATER IS FACTORY SUPPLIED ACCESSORY FIELD INSTALLED

DISCONNECT OPTION VIEW



NOTES:

DISCONNECT LOCATED AS SHOWN OR FACTORY SUPPLIED AND FIELD INSTALLED

Desert Aire has a policy of continuous product and quality improvement. Specifications and dimensions are subject to change without notice. This drawing and information contained herein are the exclusive property of the Desert Aire Corporation. Any use detrimental to the interests of Desert Aire is prohibited.

ALL DIMENSIONS ARE IN INCHES TOLERANCE ± 1/8"

All Dimensions in Inches All Angles 90° All outside corners 0.125" fillet Unless Otherwise Specified

±.125 X.XX ±.060 X.XXX ±.030 Angles ±1°

NTS

Tolerance Unless

Otherwise Specifed



N120 W18485 FREISTADT RD GERMANTOWN, WI 53022 Tel: (262) 946-7400 Fax: (262) 946-7401

G817-002

Third Angle Projection s Part weight

		_	I	
rawn		Date Released		Description
	EAC	10/16/2020		GrowAire 0
heet	4/4			Page Title
cale			Rev.	Drawing Number

0

GV 4-15T Horz Dsch FB **OPTIONS**